Application (Page 1 of 4)

Company Name: Wachtler Marshall		
Dair Market		
335 Parkplace Center Suite 119		
Kirkland	State: WA	Zip: 98033
253 225 1000	State: VVA	Zip: 00000
Phone: 233-223-1900 Email: dan.wachtler@gmail.com	Website: www.wachtle	rmarshall com
Email: dan.wachtier@gmail.com	Website: www.wacirtic	maronan.com
CATEGORY ENTRY (check one category)		
✓ Single Family Homes (over 3,000 sq. ft.)	Commercial/Industrial/Institut	ional Buildings under 10,000 sq. ft
Single Family Homes (under 3,000 sq ft.)	Commercial/Industrial/Institut	ional Buildings over 10,000 sq. ft.
☐ Multifamily	Renovations	
☐ Agricultural	Affordable Housing	
PROJECT INFORMATION		
Project Name: Wachtler Residence		
Address: 8706 92nd St. NW		
_{City:} Gig Harbor	State: WA	Zip: 98332
Date completed: November 2013		
Total cost of project (exclusive of land): \$600,000	×	
Dimensions of building (all floors of multi-story building):		
See Floor plans		
50		
Asking price/purchase price (Affordable Housing only):		
Total sq. ft. of conditioned space: 3,800 sq. ft		
	-	
BUILT BY (if different than applicant)		
Company Name:		
Contact Name:	Phone:	
Address:		

Continued

Application (Page 2 of 4)

DESIGNED BY (if different than applicant – SIPA will only recognize members) Company Name: Steve Wachtler - Architect Contact Name: Steve Wachtler Phone: 253-225-4458 2135 South Yakima Ave Address: Zip: 98405 Tacoma State: WA Please answer each question with as much detail as possible to help in the judging process. Attach additional sheets if necessary. Describe the end use of the building: Private residence How did SIP construction help you get this job? Building an all SIPs home was a "must" requirement by the homeowners. SIP wall thickness and core material: 6 inch SIPs SIP roof thickness and core material: 10 inch SIPs Describe the benefits of using SIPs on this project. Did SIPs help save time, labor, construction costs, or energy? Energy Savings- the tightness of the building envelope 1.36 ACH is the "enabling technology allowing for the optimization of the ductless heat pump system, the energy-efficient gas hot water heater, and the other energy efficient equipment and features in the home. The homeowners think they saved money on the SIP materials and construction time compared to alternative methods and materials to achieve the same level of energy performance. Describe any innovative design elements or structural engineering involved: Vented SIP flat roof over the laundry room Stairs were made with lumber milled from trees cut down while clearing the site. The open stair design and tall windows on the East elevation allow for natural light to flood the stairway and hallway leading to the great room throughout the day. Insulated headers were used throughout the home. Insulated headers were designed and installed vertically on both sides of the tall windows in the stairwell instead of 2 x 6s to provide added insulation and structural properites.

Application (Page 3 of 4)

Please list any certifications the project received, such as ENERGY STAR, LEED, National Green Building Standard, or local green building programs. Only list certifications that are completed:
HERS Index (residential projects): 57 based on framing stage report final report should be 55 or better
Blower door test results (ACH50) (residential projects): 1.36 ACH 50 (see attached final report)
Energy use intensity in kBtu/ft2 (commercial projects):
Describe the HVAC system used on the project:
Daiken Ductless heat pumps. One multi-zone outdoor unit 4MXS32JVJU (45K BTU) Two concealed units FDXS15DVJU and FDXSO12DVJU Two wall-mounted units Model CTXSO9DVJU
FRESHAIR IS PROVIDED THROUGH A PANTECH HEPA FILTRATION
BANS IN THE BATHROOMS HAND LAUNDRY ARBAS UPSTAIRS
AND ON THE 1St FLOOR ARE PROGRAMMED TO PROVIDE CONTINUOUS VENTIL
Describe any other energy-saving materials used in the building envelope other than SIPs. List U-values of windows used and the R-value of any insulation materials.
Milgard Windows. Double glazed, Low-E 3DMAX argon filled U-Value varies from .27 to .29 depending on whether the
window is an awning, casement or fixed.
Please list any energy-efficient products or design features, such as lighting, hot water heating, appliances, passive solar:
70% LED lighting. LED lighting in all high use areas such as the great room, kitchen and hallways.
AO Smith Vertex gas water heater 96% thermal efficiency Kitchenaid refrigerator and Dishwasher are Energy Star rated
Were any solar panels installed on the project? If so, indicate the size of the system:
The home is wired in anticipation of solar panels but none installed at this time.

Application (Page 4 of 4)

Please list any sustainable materials or design features not listed above, such as recycled materials, low-VOC finishes, landscaping, etc.:	
The landscaping is left natural for the most part on this one-acre site. Additional native plants are provided by a local native plant nursery.	
native plant nursery.	
Any additional comments on the project:	
The design uses laminated beams and SIPs as a roof system that allows for vaulted ceilings, open spaces with natural	ral
light coming in to the great room/kitchen area from all directions, North, South, East and West. Wood and tile flooring is used throughout the home. This, along with the southern orientation, slab on grade	
construction, window design and placement, provide for some passive solar benefit.	
A FINAL ENERGY AUDIT WAS CONDUCTED BY A CERTIFIED PRESI	1521
HOMEFNERSY RATER ON 4-16-14. THE HOME QUALIFIE	
FUR WASHINGTON STATE FUERSY STAR. FAIRNSY STAR V3 ANT	
THE DOPE CHACLENGE HOME	
CHECKLIST	
My company is a SIPA member. Panels for this project were manufactured by a SIPA member.	
I have answered ALL the questions completely	
I have enclosed the two required electronic images of the completed project meeting the requirements stated in the SIPA Building Excellent Awards guidelines	e
I have indicated the HERS Index as determined by a RESNET certified home energy rater (residential projects)	
PLEASE CONFIRM: I have read and understand the rules for this competition. This entry is structural insulated panel construction as defined in SIPA Building Excellence Awards guidelines. I understand by making this submission that my pictures will be used by the Structural Insulated Par Association (SIPA) to promote the use of structural insulated panels. I hereby give permission to SIPA to use the enclosed pictures for any use the see fit in that endeavor. I understand that where possible, SIPA will give credit for pictures used to my company as listed above.	nel
Signature: Bill Wachtler Date: 4-16-14	

Entries that do not contain all required materials or are received after April 11, 2014 will not be considered $\label{lem:complete} \textbf{Complete application and submit electronically to chris@schwindcommunications.com} \\$

Or send hard copy applications to SIPA office:

1201 Pacific Ave, Suite 600 Tacoma, WA 98402



AIR LEAKAGE TEST RESULTS

Date of Test: 4/16/2014 Test File: FinalTest_DO

Technician: DLD Project Number:

Test Performed For: Bill Wachtler

8706 92nd St NW Gig Harbor, WA 98335

Test Results

1. Measured Leakage: 44 sq. in. (797 CFM @ 50 Pa)

This leakage area represents the cumulative size of all holes and cracks in the exterior of your house through which unconditioned outside air enters your home and conditioned air escapes.

2. Est. Annual Air Change Rate: 0.06 air changes/hour (7.5 CFM/person) *

3. Est. Cost of Air Leakage \$42 per year (heating and cooling) *

Ventilation Guideline

ASHRAE Standard 62.2-2010 recommends minimum ventilation requirements for residential buildings to maintain acceptable indoor air quality. Based on the results of this airtightness test, Standard 62.2-2010 recommends that a whole building mechanical ventilation rate of **72 CFM** be continuously provided in this building. **

Additional Information

If some of the house leakage is located in the forced air duct system, both the leakage rate and energy costs will tend to be higher than reported above. Duct leaks result in much greater air leakage because they are subjected to much higher pressures than typical house leaks. Duct leaks can also seriously degrade indoor air quality.

Many factors contribute to indoor air quality including ventilation rates, sources and locations of pollutants, proper operation of combustion appliances and occupant behavior. Additional testing is needed to fully evaluate the air quality in your house.

- * The estimated annual air change rate is based on ASHRAE Standard 136-93 and assumes no mechanical ventilation. Actual air change rates and costs may differ from these estimates by a factor of 2 or more.
- ** ASHRAE Standard 62.2-2010 also contains requirements for local kitchen and bathroom mechanical exhaust systems. These local exhaust systems may be incorporated into a whole building ventilation strategy. Consult Standard 62.2-2010 for more information on ventilation strategies and specific requirements and exceptions contained in the Standard.

BUILDING LEAKAGE TEST

Date of Test: 4/16/2014 Test File: FinalTest_DO

Customer: Bill Wachtler Technician: DLD

8706 92nd St NW Project Number: Gig Harbor, WA 98335

Building Address: 8706 92nd St NW

Gig Harbor, WA 98335

Test Results

1. Airflow at 50 Pascals: 797 CFM50 (+/- 1.0 %)

(50 Pa = 0.2 w.c.) 1.36 ACH50

2. Leakage Area: 43.8 in 2 LBL ELA @ 4 Pa

3. Building Leakage Curve: Flow Coefficient (C) = 50.5 (+/-7.1 %)

Exponent (n) = 0.705 (+/- 0.020) Correlation Coefficient = 0.99961

4. Test Settings: Test Standard: RESNET Multi-Point Test

Test Mode: Depressurization

5. Accuracy Level Standard Level of Accuracy Test

Infiltration Estimates

1. Estimated Average Annual Infiltration Rate: 37.7 CFM

0.06 ACH

7.5 CFM per person

(using bedrooms + 1)

2. Estimated Design Infiltration Rate: Winter: 55.0 CFM Summer: 37.9 CFM

0.09 ACH 0.06 ACH

Cost Estimates

1. Estimated Cost of Air Leakage for Heating: \$ 42 per year heating

2. Estimated Cost of Air Leakage for Cooling: \$ 0 per year cooling

Mechanical Ventilation Guideline (based on ASHRAE 62.2-2010)

Recommended Whole Bldg Rate: 71.9 CFM

Base Rate: 71.9 CFM Infiltration Credit: <0.0 CFM>

BUILDING LEAKAGE TEST Page 2 of 4

Date of Test: 4/16/2014 Test File: FinalTest_DO

Building Information

Location Climate Information

Year of Construction Wind Shield	2013 M
# of Occupants	3
# of Bedrooms	4
Height	15
Floor Area	3438.5
Surface Area	4885
Volume	35112

Martilatia - Maratia - Fasta -	A ==
Ventilation Weather Factor	0.77
Energy Climate Factor	22.00
Heating Degree Days	5531
Cooling Degree Days	19
Design Winter Wind Speed	3.5 mph
Design Summer Wind Speed	7.7 mph
Design Winter Temp Diff	47 deg F
Design Summer Temp Diff	8 deg F

Heating and Cooling Cost and Efficiency Information

Heating Fuel	Heat Pump HSPF
Heating Fuel Cost	\$0.110/kwh
HSPF	10.00
Cooling Fuel Cost	\$0.110/kwh
Cooling SEER	23.0

Equipment Information

Туре	Manufacturer	Model	Serial Number	Custom Calibration Date
Fan	Energy Conservatory	Model 3 (110V)		Default
Micromanometer	Energy Conservatory	DG700	26614-7	7/20/2010

BUILDING LEAKAGE TEST Page 3 of 4

Date of Test: 4/16/2014 Test File: FinalTest_DO

Depressurization Test:

Environmental Data

Indoor Temperature (°F)	Outdoor Temperature (°F)	Altitude (ft)
70.0	60.0	50.0

Data Points

Nominal Building Pressure (Pa)	Baseline Adjusted Building Pressure (Pa)	Fan Pressure (Pa)	Nominal Flow (cfm)	Adjusted Flow (cfm)	% Error	Fan Configuration
-1.3	n/a	n/a				
-61.5	-60.4	241.8	920	905	-0.6	Ring B
-55.0	-53.8	206.3	851	836	-0.3	Ring B
-49.5	-48.3	178.1	791	778	-0.0	Ring B
-43.4	-42.2	148.6	723	711	0.6	Ring B
-37.0	-35.9	116.0	640	629	-0.2	Ring B
-31.7	-30.5	94.8	579	569	1.1	Ring B
-25.1	-23.9	66.7	486	478	0.9	Ring B
-19.5	-18.4	43.8	395	388	-1.3	Ring B
-1.0	n/a	n/a				-

Time Averaging Period: 10

Deviations from Standard RESNET Multi-Point Test - Test Parameters

None

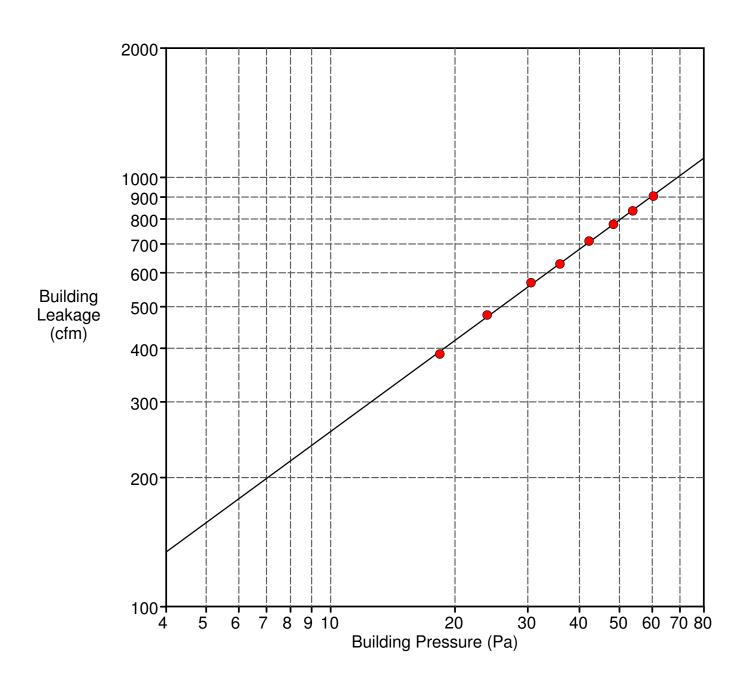
BUILDING LEAKAGE TEST Page 4 of 4

Date of Test: 4/16/2014 Test File: FinalTest_DO

Comments

None

Date of Test: 4/16/2014 Test File: FinalTest_DO





File Name: Wachtler House REM1.blg Date: June 24, 2012

Property/Builder: Rating **Building Name:** Wachtler Project Org. Name: Viridian Northwest Owner's Name: Bill Wachtler Address: PO Box 13049 Property Address: 8706 92nd Street NW City, St, Zip: Olympia, WA 98508 City, St, Zip: Gig Harbor, WA 98335 Phone No: (360) 464-4046 Phone No: 253-225-3564 Website: Builder's Name: Rater's Name: Daimon Doyle Phone No: Rater's Email: ddoyle@hctc.com Email Address: Rater's ID: WAHERS0030 Model: Development: Rating Date: 6/21/2012 Projected Rating Rating Type: Reason: New Home Rating No.: Registry 1D:

General Building Information

Area of Cond. Space(sq ft): 3892

Volume of Cond. Space: 35028

Year Built: 2012

Housing Type: Single-family detached

Level Type(Apartments Only):NoneFloors on or Above-Grade:2Number of Bedrooms:4Foundation Type:SlabEnclosed Crawl Space Type:N/AThermal Boundary Location:N/A

Wachtler Project Page 2

Foundation Wall Info:	1	2	
Name	House	Garage	
Library Type	R-10 Int, 2 ft deep	R-10 Int, 2 ft deep	
Length(ft)	220.0	20.0	
Total Height(ft)	2.0	2.0	
Depth Below Grade(ft)	1.5	1.5	
Height Above Grade(ft)	0.5	0.5	
Location	Cond->ambient/grnd	Cond->garage/grnd	
Uo Value (wall, airfilm, & soil)	0.078	0.078	
Uo Value (wall assembly only)	0.094	0.094	

Foundation Wall: R-10 Int, 2 ft deep

Type:

Thickness(in):

Studs:

Interior Insulation:

Continuous R-Value:

Frame Cavity R-Value:

Cavity Insulation Grade:

Ins top:

0.0 ft from top of wall
Ins Bottom:

0.0 ft from bottom of wall

Exterior Insulation:

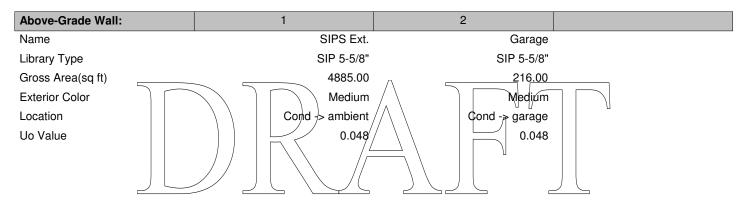
R-Value: 0.0

Ins top: 0.0 ft from top of wall Ins bottom: 0.0 ft below grade

Note:

Slab Floor Info:	1	
Name	Main Floor	,
Library Type	R-20 Continuous	
Area(sq ft)	2372	
Depth Below Grade(ft)	0.0	
Full Perimeter(ft)	240	
Exposed Perimeter(ft)	240	
On-Grade Perimeter(ft)	240	

Slab Floor: R-20 Continuous		
Slab Covering	None	
Perimeter Insulation (R-Value):	10.0	
Perimeter Insulation Depth (ft):	2.0	
Under-Slab Insulation (R-Value):	20.0	
Under-Slab Insulation Width (ft):	17.0	
Slab Insulation Grade:	1	
Radiant Slab:	No	
Note:		



Wachtler Project Page 4

Above-Grade Wall: SIP 5-5/8"

Quick Fill not used.

Note:

Layers	Paths					
	Foam	Framing	Spline			
Inside Air Film		0.680	0.680	0.680		
Gyp board		0.450	0.450	0.450		
OSB		1.063	1.063	1.063		
Framing		0.000	5.813	0.000		
Foam		18.600	0.000	15.600		
Spline		0.000	0.000	0.938		
Ext. Finish (lap)		1.430	1.430	1.430		
Outside Air Film		0.250	0.250	0.250		
Total R-Value		22.472	9.685	20.410		
U-Value		0.044	0.103	0.049	u J	
Relative Area		0.860	0.060	0.080		
UA		0.038	0.006	0.004		

Total Component UA: 0.048
Total Component Area: 1.0

Component Uo: 0.048

Window Information:	1	2	3
Name	A1	A2	A3
Library Type	PlyGem Pro200 Pic	PlyGem Pro200 Pic	PlyGem Pro200 Pic
U-Value	0.210	0.210	0.210
SHGC	0.250	0.250	0.250
Area(sq ft)	12.00	4.00	4.00
Orientation	East	West	West
Overhang Depth	2.0	1.0	1.0
Overhang To Top	2.0	10.5	7.5
Overhang To Bottom	6.0	12.5	9.5
Interior Winter Shading	0.85	0.85	0.85
Interior Summer Shading	0.70	0.70	0.70
Adjacent Winter Shading	None	None	None
Adjacent Summer Shading	None	None	None
Wall Assignment	AGWall 1	AGWall 1	AGWall 1

Window Information:	4	5	6
Name	A4	B1	B2
Library Type	PlyGem Pro200 Pic	PlyGem Pro700 AW	PlyGem Pro700 AW
U-Value	0.210	0.230	0.230
SHGC	0.250	0.190	0.190
Area(sq ft)	4.00	24.50	24.50
Orientation	West	West	West
Overhang Depth	1.0	3.0	3.0
Overhang To Top	3.0	0.0	0.0
Overhang To Bottom	5.0	7.0	7.0
Interior Winter Shading	0.85	0.85	0.85
Interior Summer Shading	0.70	0.70	0.70
Adjacent Winter Shading	None	None	None
Adjacent Summer Shading	None	None	None
Wall Assignment	AGWall 1	AGWall 1	AGWall 1
Window Information:		8	9
Name	B3	B4	B5
Library Type	PlyGem Pro700 AW	PlyGem Pro700 AW	PlyGem Pro700 AW
U-Value	0.230	0.230	0.230
SHGC	0.190	0.190	0.190
Area(sq ft)	28.00	28.00	27.10
Orientation	East	East	East
Overhang Depth	2.0	2.0	2.0
Overhang To Top	15.0	15.0	2.0
Overhang To Bottom	23.0	23.0	9.8
Interior Winter Shading	0.85	0.85	0.85
Interior Summer Shading	0.70	0.70	0.70
Adjacent Winter Shading	None	None	None
Adjacent Summer Shading	None	None	None
Wall Assignment	AGWall 1	AGWall 1	AGWall 1

Window Information:	10	11	12
Name	B6	C1	C2
Library Type	PlyGem Pro700 AW	PlyGem Pro700 CS	PlyGem Pro700 CS
U-Value	0.230	0.240	0.240
SHGC	0.190	0.190	0.190
Area(sq ft)	27.10	24.00	29.00
Orientation	East	East	North
Overhang Depth	2.0	2.0	2.0
Overhang To Top	2.0	2.0	9.2
Overhang To Bottom	9.8	6.0	14.0
Interior Winter Shading	0.85	0.85	0.85
Interior Summer Shading	0.70	0.70	0.70
Adjacent Winter Shading	None	None	None
Adjacent Summer Shading	None	None	None
Wall Assignment	AGWall 1	AGWall 1	AGWall 1
Window Information:	13	14	15
Name	73	D1	D2
Library Type	PlyGem Rro700/CS	PlyGem Pro700 AW	PlyGem Pro700 AW
U-Value	0.240	0.230	0.230
SHGC	0.190	0.190	0.190
Area(sq ft)	36.00	23.30	23.30
Orientation	East	West	West
Overhang Depth	2.0	1.0	1.0
Overhang To Top	2.0	3.0	3.0
Overhang To Bottom	5.0	6.5	6.5
Interior Winter Shading	0.85	0.85	0.85
Interior Summer Shading	0.70	0.70	0.70
Adjacent Winter Shading	None	None	None
Adjacent Summer Shading	None	None	None
Wall Assignment	AGWall 1	AGWall 1	AGWall 1

Window Information:	16	17	18
Name	E1	E2	E3
Library Type	PlyGem Pro700 AW	PlyGem Pro700 AW	PlyGem Pro700 AW
U-Value	0.230	0.230	0.230
SHGC	0.190	0.190	0.190
Area(sq ft)	47.00	47.00	47.00
Orientation	West	West	North
Overhang Depth	7.0	7.0	2.0
Overhang To Top	2.2	2.2	11.2
Overhang To Bottom	10.0	10.0	18.0
Interior Winter Shading	0.85	0.85	0.85
Interior Summer Shading	0.70	0.70	0.70
Adjacent Winter Shading	None	None	None
Adjacent Summer Shading	None	None	None
Wall Assignment	AGWall 1	AGWall 1	AGWall 1
Window Information:	19	20	21
Name	// F)	G1	H1
Library Type	PlyGem Pro700 AW	PlyGem Pro700 AW	PlyGem Pro700 AW
U-Value	0.230	0.230	0.230
SHGC	0.190	0.190	0.190
Area(sq ft)	54.00	54.00	84.00
Orientation	East	East	South
Overhang Depth	3.0	3.0	4.0
Overhang To Top	3.0	3.0	0.0
Overhang To Bottom	9.0	12.0	7.0
Interior Winter Shading	0.85	0.85	0.85
Interior Summer Shading	0.70	0.70	0.70
Adjacent Winter Shading	None	None	None
Adjacent Summer Shading	None	None	None
Wall Assignment	AGWall 1	AGWall 1	AGWall 1

Window Information:	22	23	24
Name	J1	J2	J3
Library Type	PlyGem Pro200 Pic	PlyGem Pro200 Pic	PlyGem Pro200 Pic
U-Value	0.210	0.210	0.210
SHGC	0.250	0.250	0.250
Area(sq ft)	16.00	16.00	16.00
Orientation	South	North	South
Overhang Depth	0.0	0.0	2.0
Overhang To Top	4.0	4.0	6.0
Overhang To Bottom	6.0	6.0	8.0
Interior Winter Shading	0.85	0.85	0.85
Interior Summer Shading	0.70	0.70	0.70
Adjacent Winter Shading	None	None	None
Adjacent Summer Shading	None	None	None
Wall Assignment	AGWall 1	AGWall 1	AGWall 1
Window Information:	25	26	27
Name	// 1/2	K2	K3
Library Type	PlyGem Pro200 Pic	PlyGem Pro200 Pic	PlyGem Pro200 Pic
U-Value	0.210	0.210	0.210
SHGC	0.250	0.250	0.250
Area(sq ft)	12.00	12.00	12.00
Orientation	South	South	South
Overhang Depth	2.0	2.0	2.0
Overhang To Top	2.0	2.0	2.0
Overhang To Bottom	6.0	6.0	6.0
Interior Winter Shading	0.85	0.85	0.85
Interior Summer Shading	0.70	0.70	0.70
Adjacent Winter Shading	None	None	None
Adjacent Summer Shading	None	None	None
Wall Assignment	AGWall 1	AGWall 1	AGWall 1

Window Information:	28	29	30
Name	L1	M1	M2
Library Type	PlyGem Pro200 Pic	PlyGem Pro200 Pic	PlyGem Pro200 Pic
U-Value	0.210	0.210	0.210
SHGC	0.250	0.250	0.250
Area(sq ft)	24.00	14.00	21.00
Orientation	West	South	South
Overhang Depth	4.0	2.0	2.0
Overhang To Top	2.0	1.0	1.0
Overhang To Bottom	10.0	5.0	7.0
Interior Winter Shading	0.85	0.85	0.85
Interior Summer Shading	0.70	0.70	0.70
Adjacent Winter Shading	None	None	None
Adjacent Summer Shading	None	None	None
Wall Assignment	AGWall 1	AGWall 1	AGWall 1
Window Information:	31	32	33
Name	N1 ²	O1	O2
Library Type	PlyGem Pro700 CS	PlyGem Pro200 Pic	PlyGem Pro200 Pic
U-Value	0.240	0.210	0.210
SHGC	0.190	0.250	0.250
Area(sq ft)	66.00	45.00	54.00
Orientation	West	North	North
Overhang Depth	4.0	2.0	2.0
Overhang To Top	2.0	2.0	2.0
Overhang To Bottom	12.0	10.0	11.5
Interior Winter Shading	0.85	0.85	0.85
Interior Summer Shading	0.70	0.70	0.70
Adjacent Winter Shading	None	None	None
Adjacent Summer Shading	None	None	None
Wall Assignment	AGWall 1	AGWall 1	AGWall 1

Window Information:	34	35	36
Name	P1	Q1	R1
Library Type	PlyGem Pro200 Pic	PlyGem Pro200 Pic	PlyGem Pro200 Pic
U-Value	0.210	0.210	0.210
SHGC	0.250	0.250	0.250
Area(sq ft)	45.00	57.00	84.00
Orientation	North	South	South
Overhang Depth	2.0	2.0	2.0
Overhang To Top	2.0	2.0	2.0
Overhang To Bottom	10.0	9.0	11.5
Interior Winter Shading	0.85	0.85	0.85
Interior Summer Shading	0.70	0.70	0.70
Adjacent Winter Shading	None	None	None
Adjacent Summer Shading	None	None	None
Wall Assignment	AGWall 1	AGWall 1	AGWall 1
W. 1 1 6 11			
Window Information:	37		
Name	Office Deck Door		
Library Type	Codel SF20/FL		
U-Value	0.300		
SHGC	0.170		
Area(sq ft)	40.00		
Orientation	East		
Overhang Depth	2.0		
Overhang To Top	7.0		
Overhang To Bottom	14.0		
Interior Winter Shading	0.85		
Interior Summer Shading	0.70		
Adjacent Winter Shading	None		
Adjacent Summer Shading	None		
Wall Assignment	AGWall 1		
Window: PlyGem Pro200 Pic			
U-Value:		0.210	
Solar Heat Gain Coefficient:		0.250	
Note:		HP2Max, triple pane, dbl low-e, ar	gon w/g
Window: PlyGem Pro700 AW			
U-Value:		0.230	
Solar Heat Gain Coefficient:		0.190	
Note:		HP2Max, triple pane, dbl low-e, ar	aon w/a

Wachtler Project Page 11

Window: PlyGem Pro700 CS

U-Value: 0.240 Solar Heat Gain Coefficient: 0.190

Note: HP2Max, triple pane, dbl low-e, argon w/g

Window: Codel SF20 FL

U-Value: 0.300 Solar Heat Gain Coefficient: 0.170

Note:

Door Information: Garage Man Door Name 20.0 Opaque Area(sq ft) Codel SF6P Library Type Wall Assignment AGWall 2 Uo Value 0.160 Door: Codel SF6P R-Value of Opaque Area: 5.3 Storm Door: No Note:

Roof Information:	1	
Roof Information:	1	

Name Main Roof Library Type 9 1/4 SIPS Roof Gross Area(sq ft) 2372.00 Color Medium Radiant Barrier No Type(Attic) Attic Uo Value 0.031 Clay or Cement Tiles: No Sub Roof Ventilation: No Wachtler Project Page 12

Ceiling: 9 1/4 SIPS Roof

Quick Fill not used.

Note: Values from WSEC Framing U-Calculator

Layers	Paths				
	Foam	Framir	ng S	Spline	
Inside Air Film		0.680	0.680	0.680	
Gyp board		0.450	0.450	0.450	
OSB (x2)		0.938	0.938	0.000	
Framing		0.000	10.625	0.000	
Foam		32.725	0.000	29.837	
Spline		0.000	0.000	0.938	
Roofing		0.500	0.500	0.500	
Outside Air Film		0.250	0.250	0.250	
Total R-Value		35.542	13.443	32.655	
U-Value		0.028	0.074	0.031	
Relative Area		0.860	0.060	0.080	
UA		0.024	0.004	0.002	

Total Component UA: 0.031
Total Component Area: 1.0

Component Uo: 0.031

Mechanical Equipment: General

Number of Mechanical Systems:3Heating SetPoint(F):68.00Heating Setback Thermostat:PresentCooling SetPoint(F):78.00Cooling Setup Thermostat:Present

Wachtler Project Page 13

ASHP: Mitsubishi FE12

Fuel Type: Electric
Heating Seasonal Efficiency: 10.60 HSPF

Compressor Heating Output Capacity at 17F (kBtuh): 13.6

Compressor Heating Output Capacity at 47F (kBtuh): 21.0

Electric Resistance Backup Capacity (kW): 0

Cooling Output Capacity (kBtuh): 12.0

Cooling Seasonal Efficiency: 23.00 SEER

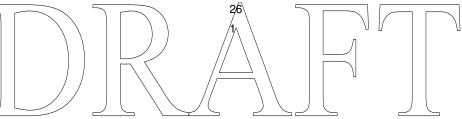
Desuperheater: No

Note: Mfg's Specs
Location: Conditioned area

Performance Adjustment: 100 % Heating Load Served: 29

% Heating Load Served: 2
% Cooling Load Served: 2

Number Of Units:



ASHP: Mitsubishi GE18

Fuel Type: Electric
Heating Seasonal Efficiency: 10.00 HSPF

Compressor Heating Output Capacity at 17F (kBtuh): 17.2

Compressor Heating Output Capacity at 47F (kBtuh): 25.2

Electric Resistance Backup Capacity (kW): 0

Cooling Output Capacity (kBtuh): 17.2

Cooling Seasonal Efficiency: 19.20 SEER

Desuperheater: No

Note: Mfg's Specs
Location: Conditioned area

Performance Adjustment: 100
% Heating Load Served: 71
% Cooling Load Served: 74
Number Of Units: 2

Wachtler Project Page 14

Water Heating Equipment: 80 gal. 0.91EF Elec

Water Heater Type:

Fuel Type:

Energy Factor:

Recovery Efficiency:

Water Tank Size (gallons):

Extra Tank Insulation (R-Value):

Conventional

Electric

0.91

0.98

80

0.00

Note:

Location: Conditioned area

Percent Load Served: 100
Performance Adjustment: 100
Number Of Units: 1

Infiltration and Mechanical Ventilation

Whole House Infiltration
Measurement Type:
Heating Season Infiltration Value:
Cooling Season Infiltration Value:
Shelter Class

Blower door test
1.20 ACH @ 50 Pascals
1.20 ACH @ 50 Pascals
4
Tested

Mechanical Ventilation for IAQ

2009 IECC Verification:

Type: Balanced
Rate(cfm): 191
Sensible Recovery Efficiency(%): 78.00
Total Recovery Efficiency(%): 85.00
Hours per Day: 24.00
Fan Power (watts): 34.00

Ventilation Strategy for Cooling

Cooling Season Ventilation: Natural Ventilation

Lights and Appliances

Simplified Audit

Refrigerator KWh: 691

Refrigerator Location: Conditioned

Dishwasher EF:0.46Dishwasher Capacity:12Dishwasher kWh/Year:0Range/Oven Fuel Type:ElectricInduction Range:YesConvection Oven:No

Wachtler Project Page 16

Mandatory Requirements IECC Requirements Verified IECC 04: true Verified IECC 06: true Verified IECC 09: true Verified IECC 12: true Verified IECC NY: true **ENERGY STAR Version 2 Checklist** Thermal Bypass Checklist: true **ENERGY STAR Products:** true **ENERGY STAR Version 3 Checklists** true Thermal Enclosure Checklist: HVAC System Quality Installation Contractor Checklist: true HVAC System Quality Installation Rater Checklist: /true Water Management System Builder Checklist: true Indoor airPlus Verification Checklist: true **ENERGY STAR Version 3 Appliances** Has Refrigerators: true Number Of Refrigerators: Has Ceiling Fans: false Number Of Ceiling Fans: 0 Has Exhaust Fans: true Number Of Exhaust Fans: 1

true

1

ENERGY STAR Version 3 Basements

Has Dishwashers:

Number Of Dishwashers:

Basement Wall Area 50% Below Grade: false
Basement Floor Area: 0
2009 IECC Prescriptive Requirements for ENERGY STAR v3.0 false



COMPONENT CONSUMPTION SUMMARY

Date: June 24, 2012 Rating No.:

Building Name: Wachtler Project Rating Org.: Viridian Northwest Owner's Name: Bill Wachtler Phone No.: (360) 464-4046 8706 92nd Street NW Rater's Name: Property: Daimon Doyle Gig Harbor, WA 98335 Rater's No.: WAHERS0030 Address:

Builder's Name:

Weather Site: Olympia, WA Rating Type: Projected Rating

File Name: Wachtler House REM1.blg Rating Date: 6/21/2012

Wachtler Project

HEATING SEASON (MMBtu/yr) Ceilings/Roofs 2.8 Rim/Band Joists 0.0 Above Grade Walls 8.0 Foundation Walls 1.5 Doors 0.1 Windows/Skylights 7.7 Frame Floors 0.0 Crawl Space/Unht Bsmt 0.0 Slab Floors 2.9 Infiltration 1.8 Mechanical Ventilation 2.1 Ducts Active Solar 0.0 Sunspace 0.0 Internal Gains -6.7 Total 20.3

COMPONENT CONSUMPTION SUMMARY

Wachtler Proje	ect
COOLING SEASON (MMBtu/yr)	
Ceilings/Roofs -d	0.1
Rim/Band Joists	0.0
Above Grade Walls	0.4
Foundation Walls -	0.2
Doors -d	0.0
Windows/Skylights	1.5
Frame Floors	0.0
Crawl Space/Unht Bsmt	0.0
Slab Floors -(0.4
Infiltration -(0.2
Mechanical Ventilation -	0.2
Ducts	0.0
Active Solar	0.0
Sunspace	$0.0 / \bigvee \bigvee$
Internal Gains	2.1 // \
Whole House Ventilation -(0.9 // \ \
Total / / / /	1.4



FUEL SUMMARY						
Date:	June 24, 2012		Rating No.:			
Building Name: Owner's Name:	Wachtler Project Bill Wachtler		Rating Org.: Phone No.:	Viridian Northwest (360) 464-4046		
Property: Address: Builder's Name:	8706 92nd Street NW Gig Harbor, WA 98335		Rater's Name: Rater's No.:	Daimon Doyle WAHERS0030		
Weather Site: File Name:	Olympia, WA Wachtler House REM1.blg		Rating Type: Rating Date:	Projected Rating 6/21/2012		
		Wachtler	Project			
Annual Energy (\$	1860			
Annual End-Use Heating	e Cost (\$/yr)	\$	580			
Cooling		\$	38			
Water Heating Lights & Appliar Photovoltaics Service Charge Total Annual End-Use	s	\$ \$ \$ \$	422/ 820/ -/0 90 1950			
Heating (kWh)			5953			
Cooling (kWh)			406			
Water Heating (4388			
Lights & Appliar			8523			
Annual Energy I Heating	Demanus (KW)		8.7			
Cooling			1.3			
=	Winter Peak)		0.8			
Water Heating (Winter Peak) Water Heating (Summer Peak)		0.6				
Lights & Appliances (Winter Peak)		0.6				
	nces (Summer Peak)		2.0			
Total Winter Pe			10.2			

4.0

Total Summer Peak

FUEL SUMMARY

Wachtler Project Page 2

Utility Rates:

Electricity: PSE Elec 5/2012





ENERGY COST AND FEATURE REPORT

Date: June 24, 2012 Rating No.:

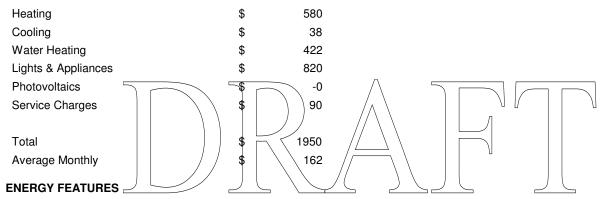
Building Name: Rating Org.: Viridian Northwest Wachtler Project Owner's Name: Bill Wachtler Phone No.: (360) 464-4046 Property: Rater's Name: 8706 92nd Street NW Daimon Doyle Rater's No.: WAHERS0030 Address: Gig Harbor, WA 98335

Builder's Name:

Weather Site: Olympia, WA Rating Type: Projected Rating
File Name: Wachtler House REM1.blg Rating Date: 6/21/2012

Wachtler Project

ANNUAL ENERGY COSTS



Ceiling w/Attic: 9 1/4 SIPS Roof U=0.031

Vaulted Ceiling: None

Above Grade Walls: SIP 5-5/8" U=0.048
Foundation Walls (Cond): R-10 Int, 2 ft deep R=10.0

Found. Walls (Uncond): None

Doors: Codel SF6P U=0.160

Windows: PlyGem Pro700 AW U=0.230

Frame Floors: None

Slab Floors: R-20 Continuous U=0.032
Infiltration: Htg: 1.20 Clg: 1.20 ACH50

Infilt. Measure: Blower door test

Mechanical Ventilation: Balanced: ERV, 191 cfm, 34.0 watts.

Interior Mass: None

Mech Equip List: ASHP: Htg: 21.0 kBtuh, 10.6 HSPF. Clg: 12.0

kBtuh, 23.0 SEER.

ASHP: Htg: 25.2 kBtuh, 10.0 HSPF. Clg: 17.2

kBtuh, 19.2 SEER.

ENERGY COST AND FEATURE REPORT

Wachtler Project Page 2

Water Heating: Conventional, Elec, 0.91 EF.

Programmable Thermostat: Heat=Yes; Cool=Yes

Ducts: NA

Duct Leakage to Outside: NA

Total Duct Leakage: NA

Lights/Appliances: Defaults

Active Solar: None

Photovoltaics: 0.00

Sunspace: No

Notes: Where feature level varies in home, the dominant value is shown.





PERFORMANCE SUMMARY

Date: June 24, 2012 Rating No.:

Building Name: Wachtler Project Rating Org.: Viridian Northwest (360) 464-4046 Owner's Name: Bill Wachtler Phone No.: 8706 92nd Street NW Rater's Name: Property: Daimon Doyle Gig Harbor, WA 98335 Rater's No.: WAHERS0030 Address:

Builder's Name:

Weather Site: Olympia, WA Rating Type: Projected Rating

File Name: Wachtler House REM1.blg Rating Date: 6/21/2012

Wachtler Project

Annual Load (MMBtu/yr)

Heating 61.3
Cooling 7.2
Water Heating 14.7

Annual Consumption (MMBtu/yr)

Heating
Cooling
Water Heating
Lights & Appliances
Photovoltaics

Total

20,3 1/,4 15.0 29.1 -0.0 65.8

Annual Energy Cost (\$/yr)

Heating	\$ 580
Cooling	\$ 38
Water Heating	\$ 422
Lights & Appliances	\$ 820
Photovoltaics	\$ -0
Service Charges	\$ 90
Total	\$ 1950

Design Loads (kBtu/hr)

Space Heating 33.0 Space Cooling 20.7

Utility Rates:

Electricity: PSE Elec 5/2012



PERFORMANCE FACTORS

Date: June 24, 2012 Rating No.:

Building Name: Wachtler Project Rating Org.: Viridian Northwest Owner's Name: Bill Wachtler Phone No.: (360) 464-4046 8706 92nd Street NW Rater's Name: Property: Daimon Doyle Gig Harbor, WA 98335 Rater's No.: WAHERS0030 Address:

Builder's Name:

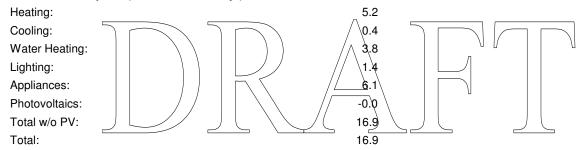
Weather Site: Olympia, WA Rating Type: Projected Rating File Name: Wachtler House REM1.blg Rating Date: 6/21/2012

Wachtler Project

Normalized Loads (Btu/sf shell area/DD)

Heating: 1.04 Cooling: 49.38

Normalized Consumption (kBtu/sf floor area/yr)



Normalized Consumption (Btu/sf floor area/DD)

Heating: 0.9 Cooling: 25.1

Normalized Costs (\$/sf floor area/yr)

Heating:	\$ 0.149
Cooling:	\$ 0.010
Water Heating:	\$ 0.108
Lighting:	\$ 0.039
Appliances	\$ 0.171
Photovoltaics	\$ -0.000
Total:	\$ 0.478

Normalized Design Loads (Btuh/sf shell area/DD)

Heating: 0.0006 Cooling: 0.1411

PERFORMANCE FACTORS

Wachtler Project Page 2

Normalization Factors

Floor Area: 3892
Shell Area: 10325
Heating Degree Days (B65): 5710
Cooling Degree Days (B74): 14





SOURCE ENERGY & EMISSIONS REPORT

Date: June 24, 2012 Rating No.:

Building Name: Rating Org.: Wachtler Project Viridian Northwest Owner's Name: Bill Wachtler Phone No.: (360) 464-4046 Property: 8706 92nd Street NW Rater's Name: Daimon Doyle Address: Gig Harbor, WA 98335 Rater's No.: WAHERS0030

Builder's Name:

Weather Site: Olympia, WA Rating Type: Projected Rating

File Name: Wachtler House REM1.blg Rating Date: 6/21/2012

Source Energy Consumption (MMBtu/year)

All Electric

	7 till =100til10						
	Reference Home	As Designed	Difference	% Difference			
Heating:	59.7	26.4	-33.3	-55.8%			
Cooling:	5.2	1.8	-3.4	-65.1%			
Water heating:	20.4	19.5	-0.9	-4.4%			
Lights & Appliances:	49.3	<u> 37.8</u>	11.4	-23.2%			
Photovoltaics:	0.0	0.0					
Total:	134.5	85.5	-49.0	-36.4%			
Total/Emissions All Electric							
Type of Emissions	Reference Home	As Designed	Difference	% Difference			
Carbon Dioxide (CO2) - tons/year	4.9	3.1	-1.8	-36.4%			
Sulfur Dioxide (SO2) - lbs/year	2.7	1.7	-1.0	-36.4%			
Nitrogen Oxides (NOx) - lbs/year	12.7	8.1	-4.6	-36.4%			

Emissions By End-Use

(All Electric Reference Home versus As Designed)

	CO2-tons/yr		SO2-lbs/yr		NOx-lbs/yr	
	Ref	Des	Ref	Des	Ref	Des
Heating	2.2	1.0	1.2	0.5	5.7	2.5
Cooling	0.2	0.1	0.1	0.0	0.5	0.2
Water Heating	0.7	0.7	0.4	0.4	1.9	1.8
Lights & Appliances	1.8	1.4	1.0	0.8	4.7	3.6
Photovoltaics	0.0	0.0	0.0	0.0	0.0	0.0

The energy and emission values are calculated by comparing the Rated Home to an all-electric version of the Reference Home as defined in the "Mortgage Industry National Home Energy Rating Systems Standards" as promulgated by the Residential Energy Services Network (RESNET). Site-to-source multipliers and air emission data were taken from the US EPA eGRID2007 database.



ASHRAE 90.2 ANNUAL ENERGY CONSUMPTION COMPLIANCE

June 24, 2012 Rating No.: Date:

Building Name: Wachtler Project Rating Org.: Viridian Northwest Owner's Name: Bill Wachtler Phone No.: (360) 464-4046 Property: 8706 92nd Street NW Rater's Name: Daimon Doyle Gig Harbor, WA 98335 Rater's No.: WAHERS0030 Address:

Builder's Name:

Weather Site: Olympia, WA Rating Type: Projected Rating

File Name: Wachtler House REM1.blg Rating Date: 6/21/2012

Annual Energy Cost (\$)

	ASHRAE	As Designed
Heating:	1545	583
Cooling:	129	38
Water Heating:	469	422
SubTotal - Used to Determine Compliance	2144	1044
Lights & Appliances:	838	820
Photovoltaics:) //\ \	-0
Service Charge:		90
Total:	3072	1954

This home MEETS the annual energy cost requirements of ASHRAE Standard 90.2 - 1993 based on 5710 heating degree-days and 341 cooling degree-hours. In fact, this home surpasses the requirements by 35.9%.

ASHP: Htg: 21.0 kBtuh, 10.6 HSPF. Clg: 12.0 kBtuh, 23.0 SEER. ASHP: Htg: 25.2 kBtuh, 10.0 HSPF. Clg: 17.2 kBtuh, 19.2 SEER. Water Heating: Conventional, Elec, 0.91 EF.

In accordance with ASHRAE Standard 90.2, building inputs, such as setpoints, infiltration rates, and window shading may have been changed prior to calculating annual energy consumption.

^{*} Design consumption is based on the following systems:



Gig Harbor, WA 98335



5 Stars Plus Projected Rating

Uniform Energy Rating System

Energy Efficient

1 Star	1 Star Plus	2 Stars	2 Stars Plus	3 8	tars	38	tars	Plus	45	tars	4 Stars Pl	us	\5	Stars	5 \$	Star	s Plus	\prod
500-401	400-301	300-251	250-201	200	-151	A;	50 ₇ 1	01	10	0-91	90-86	$/ \wedge$	1	85-71	70) or	Less	1
HERS Inc	dex:	57	,								/	7	\setminus					
General	Information					/			\bigcap		/			, \			J	ı
	Conditioned	l Area:	3892 sq. ft.				\mathcal{I}	Ho	use	уре;	Single-	fam	nily	detach	ed			
C	Conditioned Vo	olume:	35028 cubic f <u>t</u>	<u>J</u>		//		\mathcal{J} F \mathfrak{c}	und	ation:	Slab			_		1	_	
	Bedr	rooms:	4															

Mechanical Systems Features

Air-source heat pump: Electric, Htg: 10.6 HSPF. Clg: 23.0 SEER.

Air-source heat pump: Electric, Htg: 10.0 HSPF. Clg: 19.2 SEER.

Water Heating: Conventional, Electric, 0.91 EF, 80.0 Gal.

Duct Leakage to Outside: NA

Ventilation System: Balanced: ERV, 191 cfm, 34.0 watts.

Programmable Thermostat: Heating: Yes Cooling: Yes

Building Shell Features

Ceiling Flat: U-0.031 Exposed Floor: NA

Vaulted Ceiling: NA Window Type: PlyGem Pro700 AW

Above Grade Walls: U-0.048 Infiltration:

Foundation Walls: R-10.0 Rate: Htg: 1.20 Clg: 1.20 ACH50

Slab: R-10.0 Edge, R-20.0 Under Method: Blower door test

Lights and Appliance Features

Range/Oven Fuel: Percent Interior Lighting: 100.00 Electric Percent Garage Lighting: 100.00 Clothes Dryer Fuel: Electric Clothes Dryer EF: Refrigerator (kWh/yr): 691.00 3.01 Dishwasher Energy Factor: 0.46 Ceiling Fan (cfm/Watt): 0.00

The Home Energy Rating Standard Disclosure for this home is available from the rating provider.

REM/Rate - Residential Energy Analysis and Rating Software v12.99

This information does not constitute any warranty of energy cost or savings. © 1985-2012 Architectural Energy Corporation, Boulder, Colorado.

Registry ID: Rating Number:

Certified Energy Rater: Daimon Doyle

Rating Date: 6/21/2012
Rating Ordered For: Bill Wachtler

Estimated Annual Energy Cost

Projected Rating

		. 9	
Use	MMBtu	Cost	Percent
Heating	20.3	\$580	30%
Cooling	1.4	\$38	2%
Hot Water	15.0	\$422	22%
Lights/Appliances	29.1	\$820	42%
Photovoltaics	-0.0	\$-0	-0%
Service Charges		\$90	5%
Total		\$1950	100%

This home meets or exceeds the minimum criteria for all of the following:

TITLE

Company

Address

City, State, Zip

Phone #

Fax #



ENERGY APPRAISAL ADDENDUM

Date: June 24, 2012 Rating No.:

Building Name: Wachtler Project Rating Org.: Viridian Northwest Owner's Name: Bill Wachtler Phone No.: (360) 464-4046 Property: 8706 92nd Street NW Rater's Name: Daimon Doyle Gig Harbor, WA 98335 Rater's No.: WAHERS0030 Address:

Builder's Name:

Weather Site: Olympia, WA Rating Type: Projected Rating

File Name: Wachtler House REM1.blg Rating Date: 6/21/2012

This form is to be filled out and a copy attached to the Uniform Residential Appraisal Report (FHLMC Form 70; FNMA Form 1004) and submitted in conjunction with the Home Energy Rating Report.

In order to evaluate the energy efficiency of the dwelling improvements, and in the absence of comparable sales or other traditional database, the appraiser has reviewed both the estimate of energy efficiency improvement costs and calculated the present worth of the energy efficient improvements as provided by the Certified HERS Energy Rater.

The energy efficiency value increment, based on the lesser of the referenced improvement cost or present worth, estimate, is concluded in the sum of \$ _____, which represents an added value to the market value conclusion set forth in the appraisal report.



SPECIAL LIMITING CONDITION FOR USE WITH FHLMC AND FNMA EEM PILOTS

Date

In providing the final estimate of total estimated value, the appraiser has included added value based on the lower of the cost of energy improvements or a net present worth calculation of the projected energy savings of the property provided by the Certified HERS Energy Rater. The appraiser does not assume responsibility for the accuracy of the calculation provided by the rater. The appraiser has used an acceptable valuation methodology in including the cost or present worth calculation due to absence of comparable market data on energy efficient properties as stipulated by FNMA and FHLMC for the period of this pilot. The results of the present worth calculation of energy, savings and therefore the final estimate of value, are subject to variance based on the effective use and maintenance of the items and the lifestyle of the occupants of the property.

URLR - Energy Appraisal Addendum

Energy Mortgage Pilot Form 70B - Freddie Mac; Energy Mortgage Pilot Form 1004C - Fannie Mae

Appraiser Signature

EnergySmart Home Scale QUALIFICATION FORM: PERFORMANCE PATH

Third-Party Verifiers should complete form and submit to:

MAIL: Builders Challenge, 3760 Tanglewood Lane, Davidsonville, MD 21035

EMAIL: builderschallenge@newportpartnersllc.com **FAX:** 301-889-0019

ENERGY PERFORMANCE							
HouseType Single-family detached	Building Plan Number						
Year built 2012 (Homes completed in 2007 or later may qualify if they meet the energy threshold and a third-party verifier can verify the Quality Criteria)	Square footage of conditioned space 3892.0 Number of Bedrooms						
Site address (if not available, list the site Lot#) 8706 92nd Street NW Gig Harbor WA 98335 Registered Builder	E-Scale Mailing Address (where E-Scale will be mailed) Attn: Daimon Doyle PO Box 13049 Olympia, WA 98508 (360) 464-4046 Developer (if known)						
Third Party Verifier Viridian Northwest Daimon Doyle (360) 464-4046 ddoyle@hctc.com	E-Scale Score/ HERS Index (70-0) 57 Date of Rating 6/21/2012						
	Identification number WAHERS0030 Rating software (name and version used) REM/Rate - v12.99						
	Estimated annual energy costs(\$) 1950 Do you want this on the E-Scale? Yes No						
	Estimated average monthly energy cost (\$) 162 Do you want this on the E-Scale? Yes No						
Estimated annual energy use 19270 kWh (Electric)	Estimated annual energy savings (relative to reference home) 11052 kWh (Electric)						
Energy cost rates 0.09 \$/kWh	Estimated emissions reductions (relative to reference home) 1.8 tons of Carbon Dioxide (CO2) 1.0 lbs of Sulfur Dioxide (SO2) 4.6 lbs of Nitrogen Oxides (NOx)						

QUALITY CRITERIA CHECKLIST	
As the Third-Party verifier for this house, I certify that the house complies with all the 'Required' Builders Challenge Quality Criteria, as defined by the Builders Challenge Quality Criteria Checklist	
ADDITIONAL INFORMATION	
House will be certified under these programs (check all that apply): ENERGY STAR Environments for Living LEED for Homes National Green Building Standard	













